



Designed by Sachiyo Ishii

Finished size: 20cm

#### **Tools**

• 3.5 mm Bamboo Knitting Needles

Takumi Single Pointed

(23 cm) (Art No. 3707)



• Gold Eye Chenille Needle (No. 18) (Art No. 234/18)



• <u>Patchwork Scissors(Mini)</u> (493/CW)



### **Materials**

- [A] 30g white DK
- [B] 15g red DK
- [C] 15g green DK
- [D] 10g yellow DK
- [E] 10g brown DK
- [F] A small amount of blue DK
- [G] A small amount of dark brown DK
- A pair of 12mm safety eyes
- Toy stuffing

### **Tension**

24 sts and 32 rows for a  $10 \times 10$  cm tension square (not essential).

#### Yarn used

- •Deramores Studio DK in
- [A] Frost 70001,
- [B] Raspberry 70005,
- [C] Peridot 70011,
- [D] Citrine 70042,
- [E] Rosewood 70062,
- [F] Ocean 70067,
- [G] Amethyst 70047
- DK (8-ply) weight, 100g per 250m, 100% Anti-Pilling Acrylic

### **Practical tips**

- •Leave long ends at the beginning and end for sewing.
- •Sew seam with RS facing, using mattress stitch.
- •If you do not wish to use safety eyes, make French knots with black yarn.



### **Abbreviations**

**RS:** right side **WS:** wrong side

**St st:** stocking stitch **St(s):** stitch(es)

**K:** knit **P:** purl

**Kfb:** k one through the front then through the back (same

stitch)

**K2tog:** knit two together

### **Knitting instructions**

## **Body**

With A, cast on 10 sts.

Row 1 (WS): Purl.

**Row 2:** [Kfb] 10 times. 20 sts

Row 3 and every WS row: Purl.

**Row 4:** [K1, kfb] 10 times. 30 sts

Row 6: [K2, kfb] 10 times. 40 sts

**Row 8:** [K3, kfb] 10 times. 50 sts

**Row 10:** [K4, kfb] 10 times. 60 sts

**Rows 11-17:** Starting with a p row, work 7 rows in St st.

Rows 18-37: Work the body chart.

Break yarn C and E.

**Row 38:** [K4, k2tog] 10 times. 50 sts

Rows 39-43: Starting with a p row, work 5 rows in St st.

Row 44: [K3, k2tog] 10 times. 40 sts

**Rows 45-47:** Starting with a p row, work 3 rows in St st.

**Row 48:** [K2, k2tog] 10 times. 30 sts

**Rows 49-51:** Starting with a p row, work 3 rows in St st.

**Row 52:** [K1, k2tog] 10 times. 20 sts

Row 53: Purl.

Cast off.

### Head

With yarn A, work as for body to row 8. 50 sts

**Rows 9-25:** Starting with a p row, work 17 rows in St st.

Row 26: K10, [k2tog, k1] 10 times, k10. 40 sts

**Rows 27-36:** Work the head chart, starting with a WS row.

Break yarn E.

Row 37: Purl.

**Row 38:** [K2, k2tog] 10 times. 30 sts

Row 39: Purl.

**Row 40:** [K1, k2tog] 10 times. 20 sts

Row 41: Purl.

**Row 42:** [K2tog] 10 times. 10 sts

Break yarn, thread through sts, pull tightly and fasten off.



#### Nose

With yarn G, cast on 10 sts.

Row 1 (WS): Purl.

**Row 2:** [Kfb] 10 times. 20 sts

**Rows 3-7:** Starting with a p row, work 5 rows in St st.

**Row 8:** [K2tog] 10 times. 10 sts

Break yarn, thread through sts, pull tightly and fasten off.

### Ears: make two

With yarn B or C, cast on 18 sts.

Row 1 (WS): Purl.

**Row 2:** [K2, kfb] 6 times. 24 sts

Row 3: Purl.

**Row 4:** [K3, kfb] 6 times. 30 sts

**Rows 5-17:** Starting with a p row, work 13 rows in St st.

**Row 18:** [K3, k2tog] 6 times. 24 sts

Rows 19-23: Starting with a p row, work 5 rows in St st.

**Row 24:** [K2, k2tog] 6 times. 18 sts

Row 25: Purl.

**Row 26:** [K1, k2tog] 6 times. 12 sts

Cast off.

### Legs: make two

With yarn B or D, cast on 15 sts.

Row 1 (WS): Purl.

**Row 2:** [K2, kfb] 5 times. 20 sts

Row 3: Purl.

**Row 4:** [K1, kfb] 10 times. 30 sts

Row 5: Purl.

Break yarn B or D. Change to yarn A.

**Rows 6-13:** Starting with a p row, work 8 rows in St st.

**Row 14:** K9, [k2tog] 6 times, k9. 24 sts

Row 15: Purl.

**Row 16:** K8, [k2tog] 4 times, k8. 20 sts

**Rows 17-25:** Starting with a p row, work 9 rows in St st.

Cast off.



#### **Arms**

### **Right arm**

With yarn A, cast on 16 sts.

Rows 1-3: Starting with a p (WS) row, work 3 rows in St st.

**Rows 4-5:** Change to yarn F and starting with a k row, work

2 rows in St st.

Rows 6-7: Change to yarn A and starting with a k row, work

2 rows in St st.

**Rows 8-15:** Repeat rows 4-7.

**Rows 16-17:** Repeat rows 4-5.

Break yarn F. Change to yarn A.

**Rows 18-23:** Starting with a k row, work 6 rows in St st.

Hand

Row 24: K11, turn, work on this set of sts. 11 sts

**Rows 25-26:** Starting with a p row, work 2 rows in St st.

Break yarn, thread through sts, pull tightly and fasten off.

With RS facing, join yarn to remaining 5 sts.

Row 24: Knit. 5 sts

Break yarn, thread through sts, pull tightly and fasten off.

#### Left arm

With yarn A, cast on 16 sts

**Rows 1-7:** Starting with a p (WS) row, work 7 rows in St st.

Rows 8-15: Work the left arm chart.

Rows 16-23: Starting with a k row, work 8 rows in St st.

Hand

Row 24: Knit. 5 sts

Break yarn, thread through 5 sts just worked, pull tightly and fasten off.

With RS facing, join yarn to remaining 11 sts.

**Rows 24-26:** Starting with a k row, work 3 rows in St st. Break yarn, thread through sts, pull tightly and fasten off.

#### **Tail**

With yarn A, cast on 16 sts.

**Rows 1-13:** Starting with a p (WS) row, work 13 rows in St st.

Change to yarn B.

**Rows 14-21:** Starting with a k row, work 8 rows in St st. Break yarn, thread through sts, pull tightly and fasten off.

## To make up

With cast-on yarn end of body, work a gathering thread along cast-on edge and draw tightly. Sew seam to neck and stuff. Keep neck end open. Fold leg piece lengthways and sew cast-on edge. Seam leg and stuff. Repeat for the other leg. Fold hand end of arm lengthways and using fastened-off yarn end, sew hand. Sew arm seam and stuff. Attach legs and arms to body. With fastened-off yarn end of head, sew seam half way. With cast-on yarn end, work a gathering thread along cast-on edge and draw tightly. Attach safety eyes. Sew up seam a little further, stuff head and close seam. Seam and stuff nose. Attach nose to head. Seam each ear and without stuffing, attach them to head. Attach head to neck.

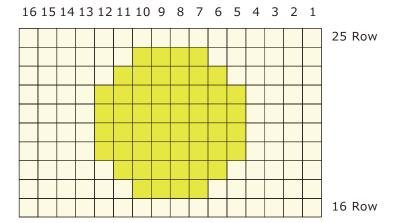


## **Left arm**

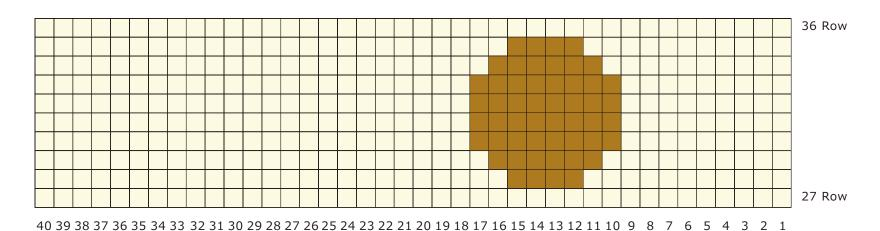
Yarn: white DK

Yarn: yellow DK

Yarn: brown DK



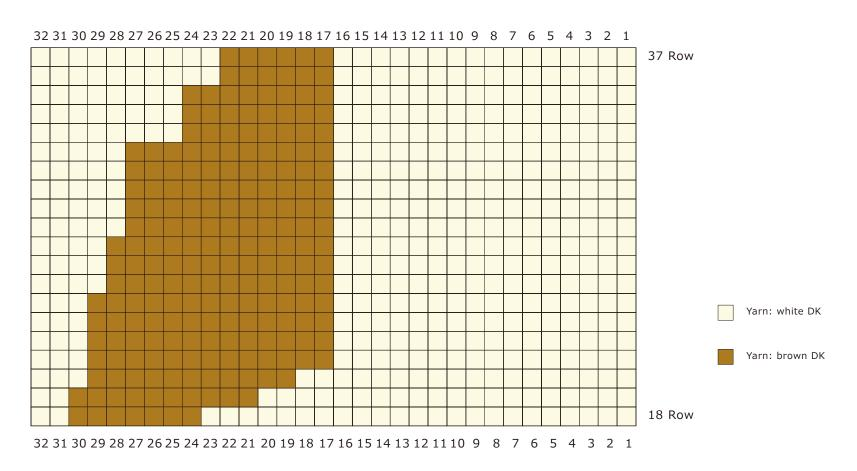
## Head



**CLOVER MFG. CO., LTD.** 



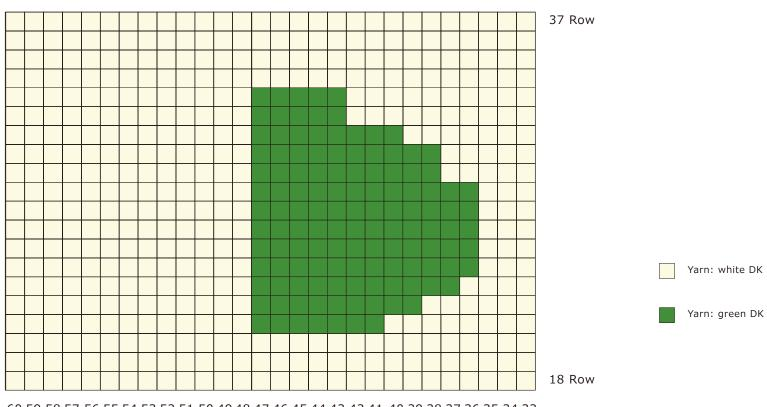
# **Body**





# **Body**

60 59 58 57 56 55 54 53 52 51 50 49 48 47 46 45 44 43 42 41 40 39 38 37 36 35 34 33



60 59 58 57 56 55 54 53 52 51 50 49 48 47 46 45 44 43 42 41 40 39 38 37 36 35 34 33